

Department of Economics and Finance

Working Paper No. 14-10


http://www.brunel.ac.uk/economics

Introduct on

$$\begin{bmatrix} e & e & y & e & e & e & e & 1 + y & 1 + 1 & e & e^{1} \\ e & e & e^{1} & y & B & e^{1} & e^{1} & y & e^{1} & e^{1} \\ e & e & e^{1} & e^{1} & y^{e^{1}} & e^{1} & 1 + y & e^{1} & e^{1} \\ e^{1} & e^{1} \\ e^{1} & e^{1} \\ e^{1} & e^{1} \\ e^{1} & e^{1} \\ e^{1} & e^{1} \\ e^{1} & e^{1} \\ e^{1} & e^{1} \\ e^{1} & e^{1} \\ e^{1} & e^{1} & e^{1} & e^{1} & e^{1} & e^{1} & e^{1} \\ e^{1} & e^{1} & e^{1} & e^{1} & e^{1} & e^{1} \\ e^{1} & e^{1} & e^{1} & e^{1} & e^{1} \\ e^{1} & e^{1} & e^{1} & e^{1} & e^{1} \\ e^{1} & e^{1} & e^{1} & e^{1} & e^{1} \\ e^{1} & e^$$

c c í


Image: Image:




A Econo_{*}. c Env ron_{*}. ent

e ce le ce ce cle cle ce le culto ce ce y le culto ce ce y le culto ce ce y

B A ency Probles, s






Data Select on

I I W I W I C C Y II I C c ll l l y ll l c l c e e^we^wee " 'e y ee P j ccc c c y c l l_e II c c c c c c y y c . we I My c c c c c y y c . we I My c c c c c c y y c I w_e ĭ ĭ ĭ ĭ y i ll ccclclycwclccc PPP y I y ^we e e e'yew e PPP PPP e ye'e we

ly c c c l c y

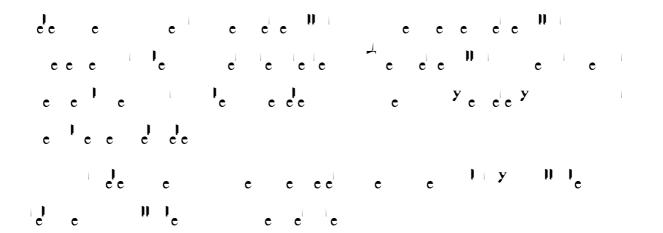
Mode: Deveiop*, ent

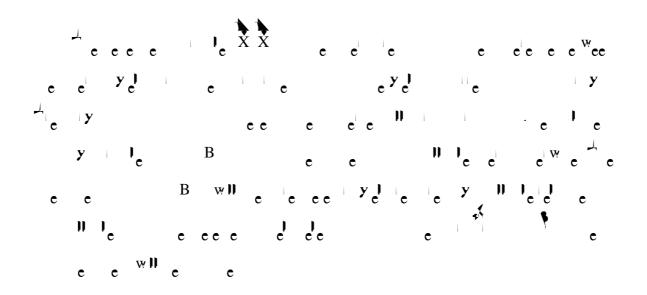


e lee clee clee

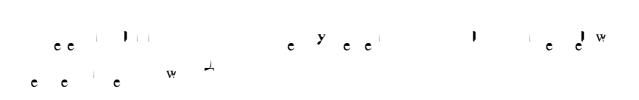
c c c í

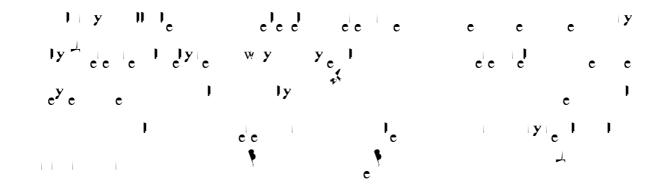
eec^y ^Be^Be^Beececy^wee^ee






Fe ect on and Offer Spreads of F nanc a Bonds













$\mathbf{\hat{e}}_i$ ect on and Offer . $\mathbf{\hat{p}reads}$ of Non F nanc \mathbf{a}_i Bonds

A Econo₄. c Env ron₄. ent

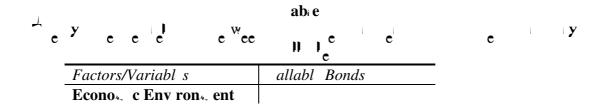
$$\begin{bmatrix} \mathbf{x} & \mathbf{y} & \mathbf{y}$$

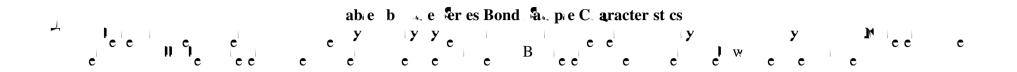



Conc us ons



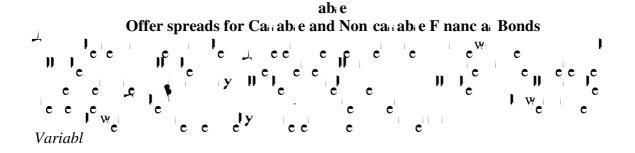
Ang, A., Piazzesi, M. and Wei, M. (2006) What does the yield curve tell us about GDP growth,



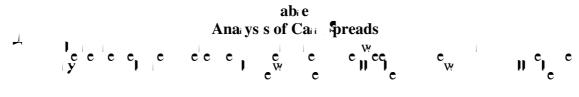




abie ar abies and Def n t ons



			abie	
			Cail abie and Non	
<u>–</u>	l c c	c c I	e e	c "'c



Variabl

o ffici nt al n

